



**N/A** AUGUST 18, 2023





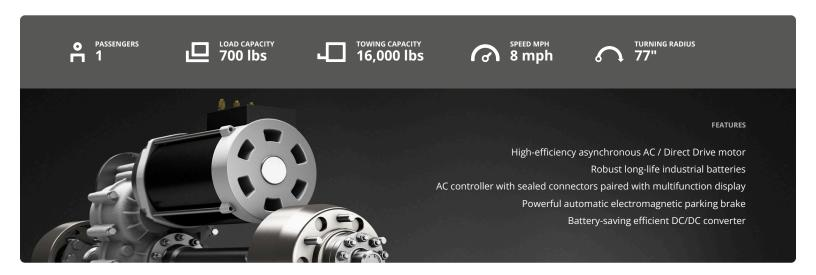
# Strength & agility on 4 wheels.

Built on our popular MP-250 base, the more powerful MT-290 is equal parts modern workhorse and mobile workshop. Its efficient AC motor offers impressive acceleration, even when towing loads of 16,000 lbs. Its all-steel construction and four-wheel vibration dampening design ensure a smooth and stable ride even on bumpy surfaces. This agile, round-the-clock tow tractor effortlessly maneuvers through challenging areas, including doorways. A multipurpose tugger boasting a long-lasting industrial battery with easy under-the-seat access. EE rating available.

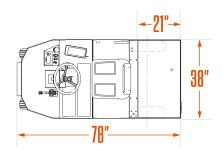


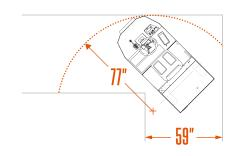
## **Personnel Carriers, Tow Tractors**

Other Models: 36V HD









## **Dimensions**

VEHICLE				
Height	45"	1,143 mm		
Length	78"	1,981 mm		
Width	38"	965 mm		
Wheel Base	51"	1,295 mm		
Ground Clearance	n/a	n/a		
DECK				
Height	25"	635 mm		
Width	38"	965 mm		
Length	21"	533 mm		
UNIT WEIGHT				
With Batteries	n/a	n/a		
Without Batteries	n/a	n/a		
BATTERIES				
Height	17,5	17,5		
Length	16"	406 mm		
Width	35,2	35,2		
Weight - Min	n/a	n/a		
Weight - Max	n/a	n/a		

## **Performances**

#### VEHICLE

Passengers	1	
Load Capacity	700 lbs	318 kg
Tow Capacity	16,000 lbs	7,257 kg
Drawbar Pull - Normal	n/a	n/a
Drawbar Pull - Ultimate	n/a	n/a
Speed MPH	8 mph	13 km/h
Turning Radius	77"	1,956 mm

 $\label{thm:continuous} \textit{Vehicle shown may have optional accessories and is provided for illustrative purposes only.}$ 

Specifications and standard equipment are subject to change without notice.

# **Specifications**

#### POWERTRAIN

Motor	Brushless AC motor, 9 HP Intermittent, 15 HP Max
Controller	AC Electronic speed controller
Drive Axle	Helical gear differential
Brakes	Rear hydraulic drum brakes, regenerative braking
Wheels	4.8x8 LRC pneumatic tires
Transmission	Direct drive
Suspension	Dual leaf springs on rear
Starter	n/a
Clutch	n/a
Engine	n/a
ENERGY	
Voltage	48 Volt
Battery	No battery included
-	No charger included
Charger	No charger meladed
Charger Alternator	n/a
-	•
Alternator	n/a
Alternator Fuel	n/a

## OPERATOR COMPARTMENT

Lights

Steering	Automotive steering wheel
Seats	Bucket seat on slide adjusters
Indicators	Multifunction display including speedometer, battery state of charge, hour meter, odometer and fault warnings. Password-protected parameters and monitoring capability.
Safety	Reverse alarm, deadman seat switch, horn
Accessories	48V/12V converter for 12-volt accessories, bolt- on bumpers and rear wheel guards

LED headlight & tail/brake light

## **Standards**

Conforms to requirements for type E, UL 583, ANSI B56.9  $\,$ 





# **GET THE IDEAL VEHICLE FOR THE JOB.**



With unlimited configurations, we make customization quick, easy and affordable.

## **Cabs & Top Covers**

290-CAB02 Steel cab and doors, wiper, rearview mirror

## **Driver Area Options**

360-ABC019 Cup holder

#### **Hitches**

448-056 Clevis type hitch (1") with safety spring
280-RELEASE01 Hand release lever for clevis hitch

## Lights

240-024K Headlights on key switch

# **Safety Features**

360-023 Motion beeper

Pole mounted strobe light, amber

## **Wheels**

260-075 Flat prevention tire treatment
260-WHEELS06 Solid softy rubber wheels

The list above shows the most popular options for this vehicle. More options are available. To learn more about the MT - 290 - 48V options, please contact your representative. Options, specifications and standard equipment are subject to change without notice.

n/a



n/a	n/a
n/a	n/a
n/a	n/a
n/a	n/a n/a
n/a	n/a